## International Outlook

Global Services

Jomari Mercado President and CEO, IBPAP November 7, 2013







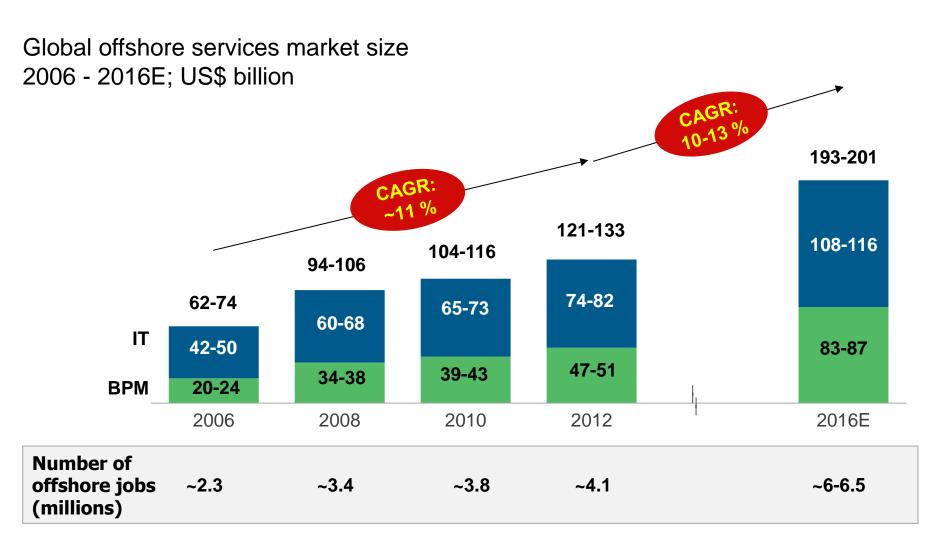






#### The Global Offshore Services Market





Source: Everest Group (2013); NASSCOM

## **Sector Opportunities**

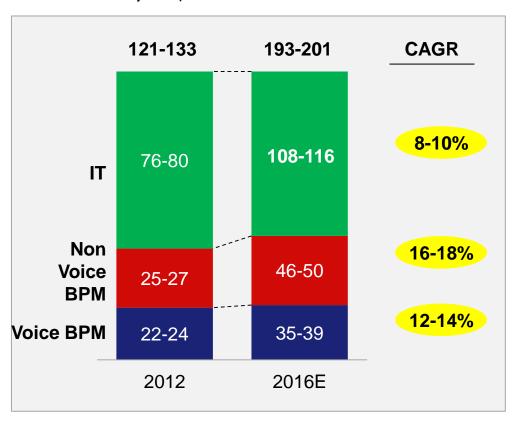




#### The Growth Areas



## Global offshore services market 2012 - 2016E; US\$ billion



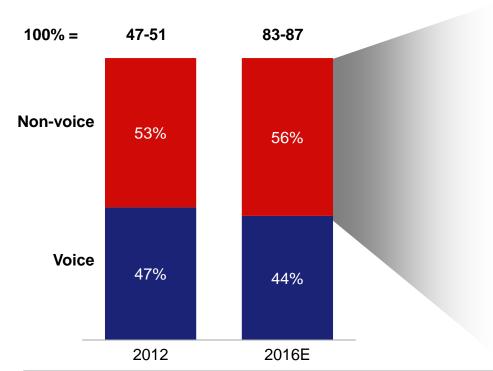
- BPM market is expected to grow at a faster pace compared to IT market by 2016
- Industry-specific services(e.g., banking, healthcare, media) to gain significant share compared to traditional non-voice services (e.g., F&A, HR)

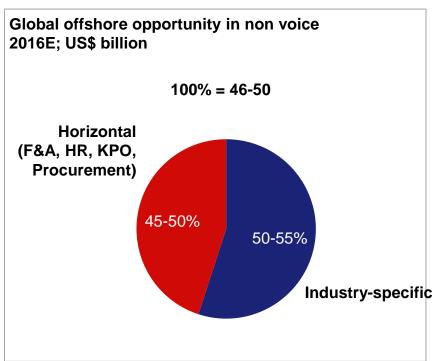
Source: Everest Group (2013)

## **Industry-specific Services Growth**



Global offshore BPO market by type of process 2012 - 2016E; US\$ billion



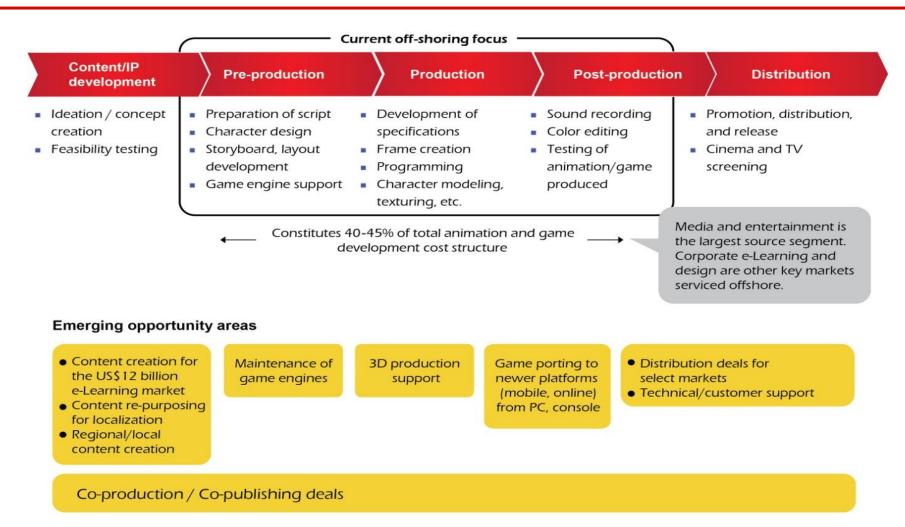


- Voice work is likely to grow; however non-voice is likely to become increasingly significant
- Within non-voice, the opportunity is likely to shift towards more complex and verticalspecific work (e.g., insurance claims processing, credit underwriting)

Source: Everest Group (2013)

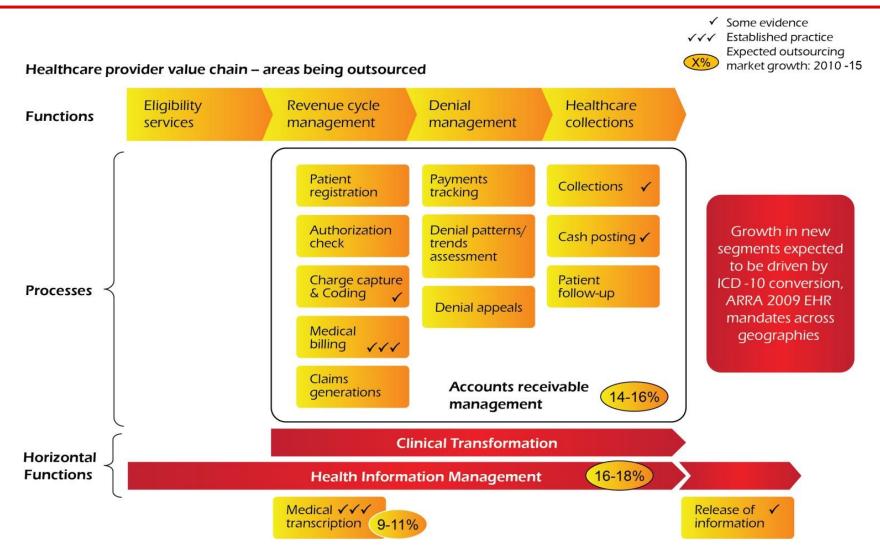
## **Creative Sector Opportunity Areas**





## Healthcare Sector Opportunity Areas





Sources: Everest Group and Outsource2Philippines (2011)



## Philippine Experience



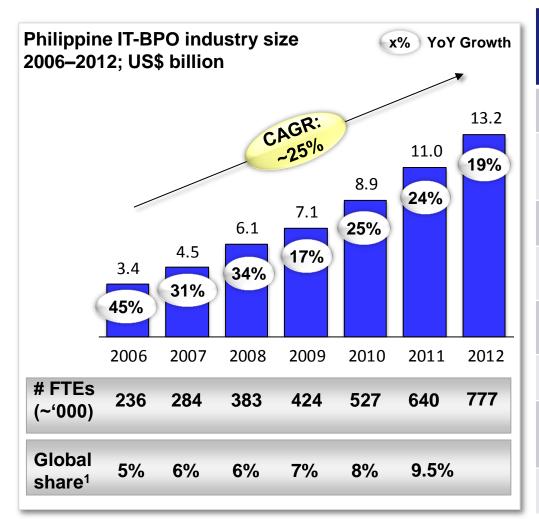
## Number VOICE Outsourcing Destination





### Philippines 2012 Performance






	FTEs	Revenue (US\$M)	Rev % inc. fr '11
Voice BPO	497,000	8,697	18%
Non-voice BPO/KPO	154,380	2,470	20%
ITO	57,078	1,160	17%
Health Info Mgt & Care	45,000	460	66%
Engineering Services	10,836	206	20%
Animation	9,000	132	3%
Game Development	3,500	50	251%
TOTAL FTEs	776,794	13,174	19%

1Philippines IT-BPO market as percentage of global offshore services market, in revenue terms Sources: BPAP, ACPI, CCAP, GDAP, HIMOAP, PSIA

Copyright ©2012: BPAP. All rights reserved.







## DIION 2012 IT/BPM Revenue



## economics of Gross **Domestic Product**

## Why The Philippines





Scalable Educated Talent Pool



**Cost Competiveness** 



**Excellent Infrastructure** 



Government Support & Public-Private Partnership



Proven Track Record

## **Getting Started**



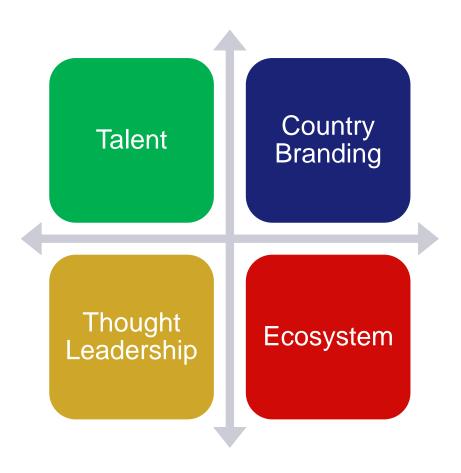
- Define your aspiration
- Identify your core strengths
- Determine road blocks
- Learn from the experience of others
- Understand the benefits
- Work as an industry



## the Road Map

## **Updated Industry Road Map**

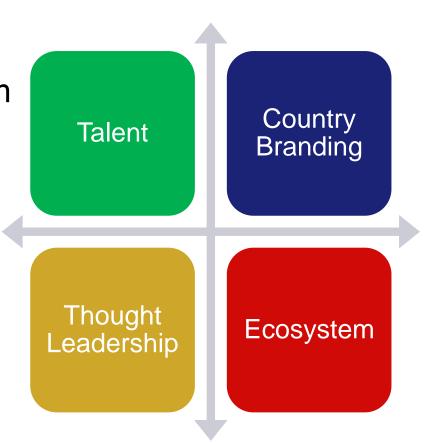




## **Updated Industry Road Map**



Widen and deepen human capital by scaling Industry Public-Private Partnerships (IPPPs)



## The Philippine Talent Pool



Number of college degree graduates	2013 Projection	2016 Projection	
Medical and natural sciences, allied fields	158,159	183,459	
Business, accounting, and related fields	119,526	129,168	
Social and behavioral sciences, education	67,474	65,558	
Engineering and architecture	57,799	63,191	
IT-related and mathematics	57,921	65,420	
Fine arts, masscom, humanities	13,549	14,673	
<b>TOTAL Tertiary level</b>	533,273	584,474	

<b>•</b>	500,000+ college graduates per year	
<b>\</b>	3,000+ CPAs	

- English proficiency & other languages
- Affinity with Western culture
- Customer service orientation
- Highly trainable
- Cost effective
- High level of commitment and loyalty

		Рор	Labor force	Unemp rate	Literacy
	World	7,111M	3,302M	6.0%	83.7%
	India	1,221M	487M	8.5%	61.0%
tbook	China	1,350M	799M	6.5%	92.2%
	Brazil	201M	106M	5.5%	88.6%
	Philippines	105M	41M	7.0%	92.6%

## Talent Development Programs



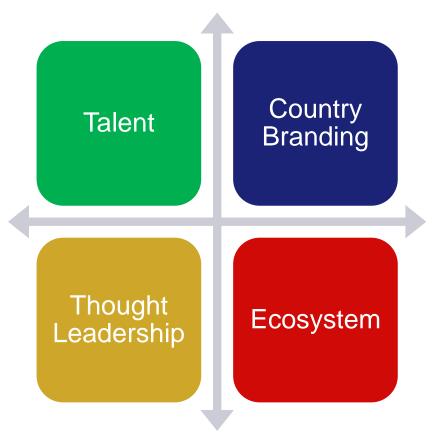




Government-funded scholarships worth Php400M generated 47,445 jobs for the sector 21 unit College Minor; Php125M funding to roll out across 17 State Universities & Colleges in the next 24 months

## Updated Industry Road Map

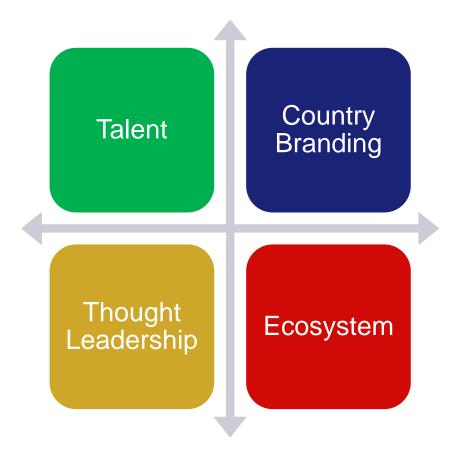




Build Philippine IT-BPM brand globally through marketing programs

## **Updated Industry Road Map**





Strengthen attractiveness as an investment destination – legislation, incentives, locations

#### **2012 Next Wave Cities**

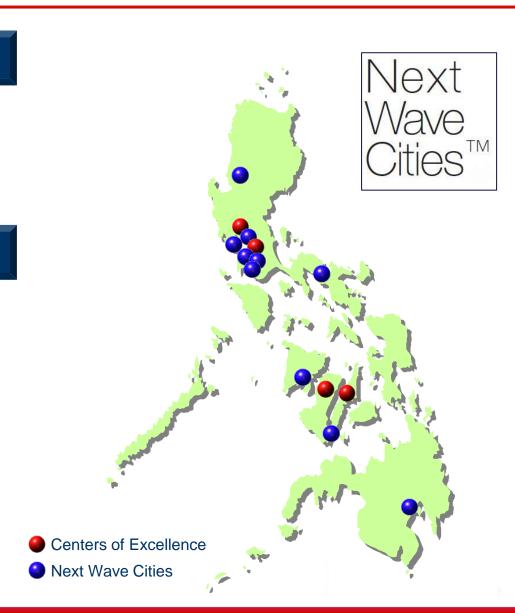


#### **Centers of Excellence**

- Metro Manila
- Metro Cebu
- Metro Clark
- Metro Bacolod

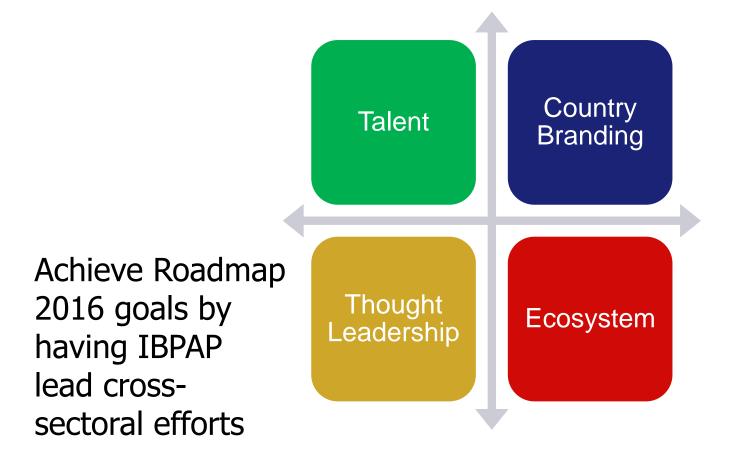
#### **Next Wave Cities**

- ✓ Baguio City
- ✓ Davao City
- ✓ Dumaguete
- ✓ Iloilo
- ✓ Lipa City
- ✓ Metro Bulacan
- ✓ Metro Cavite
- ✓ Metro Laguna
- ✓ Metro Naga
- ✓ Metro Rizal



## **Updated Industry Road Map**







# The state of the s



## SS bilion 2016 IT-BPM Revenue



## Thank you!